



SAFEGATE ////

Access Guarding Made Easy

Type 4 Muting Integrated Access Control Barrier





## Flexible configuration

Hardware or Software configuration to cover all Muting applications

## Pre-configured Muting logics

Exit-only (parallel/crossed), Entry-Exit (parallel), Entry-Exit (crossed)

Integrated Status and Muting lamp

### Fully scalable

Change configuration at any time

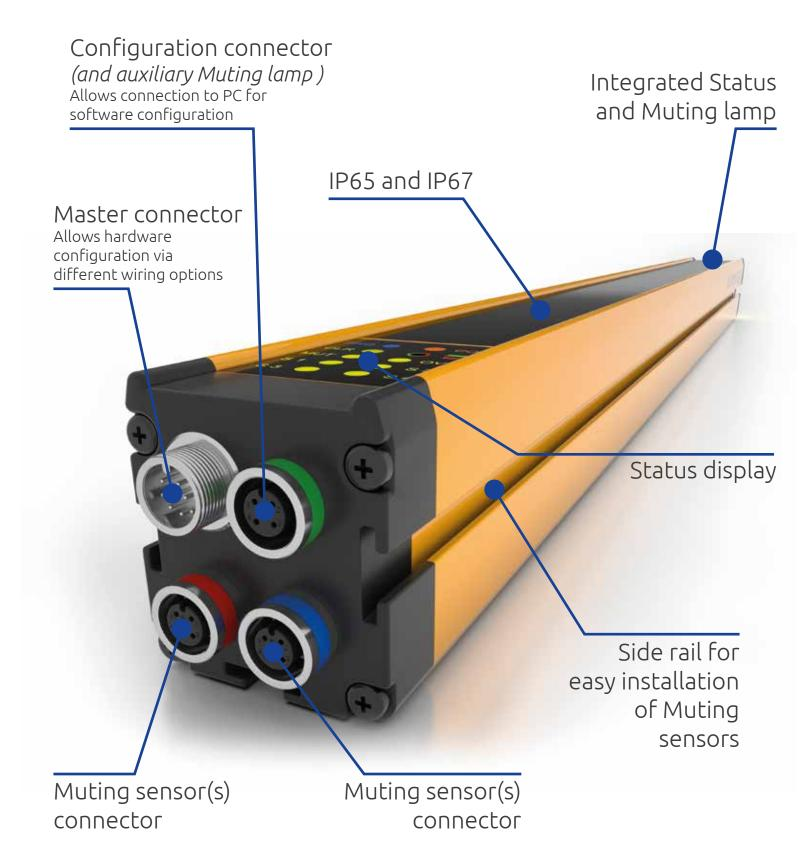
Pre-configured and pre-wired Muting arms and Muting brackets

New M multi-beam Muting photocell Ideal for sensing unconventional objects

Vast range of accessories

Including special mounting brackets and floor mounting columns

access control barriers with integrated Muting functions













# A unique range

## Covering all Muting applications

1 Choose the barrier model -



Hardware configuration



Hardware configuration
With integrated Status and Muting lamp



Hardware or Software configuration
With integrated Status and Muting lamp

2 Configure the Muting logic

Hardware configuration via Master connector wiring

L2XP configurations
"Exit-only"
2 crossed or
parallel beams

T2X configurations
"Entry-Exit"
2 crossed beams

SM, SMO and SMPO models

T4P configurations
"Entry-Exit"
4 parallel beams



**Software** configuration via Safegate Configurator Software



SMPO models

Choose the Muting sensors








Two-way / Entry-Exit

Crossed beams
Two-way
Entry-Exit
MA T2X
2 integrated sensors
(Emitter-Receiver)

Parallel beams
Two-way
Entry-Exit
MA T4P TRX
4 integrated sensors
(Transceiver)





## access control barriers with integra

www.reersafety.com

# An integrated solution

One single barrier for all your access control needs

## SAFEGATE ////

# The most flexible Muting integrated barrier on the market today

Each barrier can be configured as Exit-only (L-Muting) or Entry-Exit (T-Muting) with crossed (X) or pallalel (P) beams.

Configuration can be changed at any time.

Hardware configurable models (SM/SMO/SMPO) allow configuration of Muting logics and functional parameters via the Master connector wiring.

Software configurable models (SMPO) allow configuration of Muting logics and additional functional parameters (i.e. Partial Muting) via Safegate Configuration Software (SCS).

Programmable models (SMPO) allow further configuration parameters, ideal to address particular issues in more complicated application scenarios.

Safegate can be used with MA Muting arms (with pre-aligned and pre-configured integrated Muting sensors), with MZ Muting brackets (with M<sup>5</sup> multi-beam sensors) or with any other Muting sensor.

Sensors can be upgraded, added or removed at any time.

Models with integrated status lamp allow to easily recognise the status of the barrier.

## Access control barrier with integrated Muting functions

The new Safegate Type 4 range of access control barriers is the ideal solution for the protection of a vast number of high-risk industrial applications, in particular those requiring a high level of integration of the Muting functions.

Safegate guarantees the perfect integration of all Muting sensors that can be directly connected to the access control barrier.






## ted Muting functions

## Main features

### Outstanding characteristics



#### SM models

Three hardware configuration options, selectable via different Master connector

L2X/P (one-way Muting with 2 crossed/parallel beams sensors).

T2X (two-way Muting with 2 crossed beams sensors).

T4P (two-way Muting with 4 parallel beams sensors).

#### SMO models

Same as SM models, with integrated Status and Muting lamp.

#### SMPO models

Allows hardware or software configuration of all Muting logics. Hardware configuration via different main connector wiring (as per SMO models). Software configuration via the provided SCS software; software configuration allows additional functional parameters options particularly useful in complicated or unordinary applications. With integrated Status and Muting lamp.

#### Muting sensors

MA Muting arms with pre-wired and pre-aligned sensors for all Muting logics configurations.

MZ Muting brackets with multi-beam M⁵ photocells for all Muting logics configurations.

Special versions for transparent-object detection, i.e. glass (MA TRX G) and extended-lenght versions for high-speed conveyors (MA TRX V).

Safegate is equipped with two integrated Muting connectors with four Muting inputs, in 4-sensors configurations, the use of a Y-splitter is mandatory.

#### Partial Muting

Programmable model, allows the configuration of all Muting logics and additional functional parameters via the SCS software provided.

#### Muting logics

Muting logics are set according to the final application and can be summarised as it follows:

L2X Logic Crossed beams (One-way, Exit-only) Suitable solution for any applications with pallet exit.

#### L2P Logic Parallel beams (One-way, Exit-only)

Suitable solution for applications with transparent material: i.e. bottling industry with pallet exit.

#### T2X Logic Crossed beams (Two-way, Entry-Exit)

Suitable solution for the most common pallet infeed/outfeed applications. Ideal solution in case of a continuous flow of pallets even without separation between the pallets.

#### **T4P Logic** Parallel beams (Two-way, Entry-Exit)

Suitable solution for applications with transparent material and application with presence of a pallet



# Technical characteristics

### Enhancing users' experience

#### Main features

Resolutions: 30, 40 mm - 2, 3 and 4 beams.

Emitter / Receiver and Transceiver (passive retro-reflector elements) versions.

Integration of the main safety functions, including self-testing of solid state outputs, external device monitoring (EDM) and Start/Restart interlock function.

Cross-section: 55 x 50 mm.

Protected height: 300 ... 2200 mm.

Protection rating: IP65 and IP67.

Operating temperature: -30 ... +55 °C

(without condensing).

Integrated Status and Muting lamp

(SMO/SMPO models).

#### Integrated status lamp



GUARD

Light curtain in Normal status



Light curtain in Muting condition



OVERRIDE

Light curtain in Override condition



Light curtain beam interrupted



FAIL

Light curtain in error condition

#### Muting arms kits, Muting brackets kits and M<sup>5</sup> multi-beam photocells

#### Muting arms kits (MA)

MA L2X arms (2 through-beam sensors) MA L2P TRX arms

(2 retro-reflective sensors)

MA T2X arms (2 through-beam sensors)

MA T4P TRX arms (4 retro-reflective sensors)



Muting brackets kits (MZ)

MZ L2XP brackets (with 2 M<sup>5</sup> multi-beam sensors)

MZ T2X brackets (with 2 M<sup>5</sup> multi-beam sensors)

MZ T4P brackets (with 4 M5 multi-beam sensors)



Special Muting arms and brackets for transparent-objects applications (i.e. alass) and high-speed conveyors available.

#### M<sup>5</sup> multi-beam photocell

#### Through-beam barrier type photocell with 5 beams.

Ideal for installation as Muting sensor, allows to detect also the most difficoult objects like, for example, piles of pallets.

With a compact metal housing and a polycarbonate protective front window, it offers the right degree of robustness ideal also in the most demanding environments.

Provided with pigtail cable with M12 5-pole connector for easy installation.

The integrated status signaling lamp allows to easily verify the status of the system.







## Safety. Detection. Control.

#### ReeR SpA

Via Carcano, 32 10153 Torino Italy T +39 011 248 2215 F +39 011 859 867

#### www.reersafety.com | info@reer.it



#### More than 50 years of quality and innovation

Founded in Turin, Italy in 1959, ReeR distinguished itself for its strong commitment to innovation and technology.

A steady growth throughout the years allowed ReeR to become a point of reference in the safety automation industry at a worldwide level.

The Safety Division is in fact today a world leader in the development and manufacturing of safety optoelectronic sensors and controllers.

ReeR is ISO 9001, ISO 14001 and BS OHSAS 18001 certified.







Brochure Safegate English



ReeR SpA does not guarantee that product information in this catalogue are the most current available. ReeR SpA reserves the right to make changes to the products described without notice and assumes no liability as a result of their use or application. Our goal is to keep the information on this catalogue timely and accurate, however ReeR SpA accepts no responsibility or liability whatsoever with regard to the information on this catalogue. Reproduction is not authorised, except with the expressed permission of ReeR SpA.